#### **TUB LED SURFACE**

## D92103

GENERAL Series: Tub LED Brand: Milan Division: Design Mounting Type: Surface Mounting Location: Wall / Ceiling Subcategory: Spots **PHYSICAL** Diameter (mm): 55 Diameter (in):  $2\frac{3}{16}$ 

Height (in): 6 1/16 Extension (mm): 160 Extension (in): 6 1/16

Height (mm): 160

Weight (kg): 1.4 Weight (lbs): 3


**ELECTRICAL** Lamp Type: LED Input Wattage (W): 4 Max. Wattage Per Lamp (W): 4 Dimming: Electronic Low Voltage Dimming Input Voltage (V): 120 LED

Number of LEDs: 1 Color Temperature (°K): 2700 Nominal Lumen (lm): 300 CRI: >80 CRI

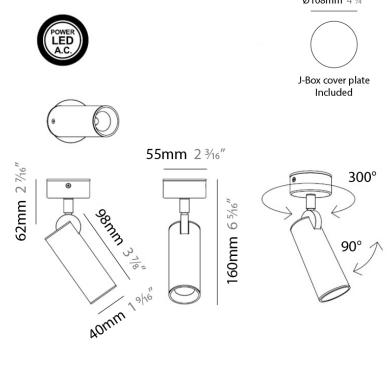
#### **OPTICAL**

#### **RATINGS AND CERTIFICATIONS**

Certified By: CSA Certified to UL and CSA Standards IP rating: IP20











### **TUB LED SURFACE**

#### D92105

Fixture Finish: WHI
Fixture Material: Metal

#### GENERAL

Series: Tub LED
Brand: Milan
Division: Design
Mounting Type: Surface
Mounting Location: Ceiling
Subcategory: Spots
PHYSICAL
Shape: Cylinder
Diameter (mm): 40
Diameter (in): 1 <sup>9</sup> / <sub>16</sub>
Height (mm): 150
Height (in): 6
Weight (kg): 1.4
Weight (lbs): 3


ELECTRICAL
Lamp Type: LED
Input Wattage (W): 4
Max. Wattage Per Lamp (W): 4
Dimming: Electronic Low Voltage Dimming
Input Voltage (V): 120Vac Direct Line
Lamp Voltage (V): 120

Number of LEDs: 1
Color Temperature (°K): 2700
Nominal Lumen (lm): 300
CRI: >80 CRI

#### OPTICAL

#### **RATINGS AND CERTIFICATIONS**

Certified By: CSA Certified to UL and CSA Standards
IP rating: IP20

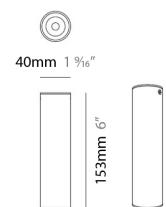




Ø108mm 4 1/4"



J-Box cover plate Included





### **TUB LED SURFACE**

#### D93134

#### GENERAL

Series: Tub LED
Brand: Milan
Division: Design
Mounting Type: Surface
Mounting Location: Wall
Subcategory: Uplight

#### **PHYSICAL**

Shape: Cylinder

Diameter (mm): 108

Diameter (in):  $4^{\frac{1}{4}}$ Length (mm): 40

Length (in):  $1^{\frac{9}{16}}$ Height (mm): 103

Height (in):  $4^{\frac{1}{16}}$ Extension (mm): 61

Extension (in):  $2^{\frac{3}{4}}$ 

Light Distribution: Uplight Weight (kg): 1.4

Weight (lbs): 3
Fixture Finish: Chrome
Fixture Material: Metal

#### **ELECTRICAL**

Number of Lamps: 1
Lamp Type: LED
Max. Wattage Per Lamp (W): 4
Dimming: Electronic Low Voltage Dimming
Input Voltage (V): 120

#### LED

Number of LEDs: 1

Lamp Voltage (V): 120

Color Temperature (°K): 2700
Nominal Lumen (Im): 300
CRI: >80 CRI

#### OPTICAL

#### RATINGS AND CERTIFICATIONS

Certified By: CSA Certified to UL and CSA Standards

IP rating: IP20

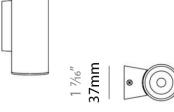
PROJECT
TYPE
NOTES
QUANTITY
DATE



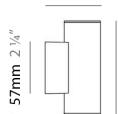




Ø108mm 4 1/4"



40mm 1 %16"



61mm 2 3/8"





### **TUB LED SURFACE**

#### D93137

#### GENERAL

Series: Tub LED
Brand: Milan
Division: Design
Mounting Type: Surface
Mounting Location: Wall
Subcategory: Up/Down Light

Subcategory: Up/Down Light **PHYSICAL** Shape: Cylinder Diameter (mm): 108 Diameter (in):  $4\frac{1}{4}$ Length (mm): 40 Length (in): 1 1/16 Height (mm): 153 Height (in): 6 Extension (mm): 61 Extension (in): 2 1/8 Light Distribution: Direct / Indirect Weight (kg): 1.4 Weight (lbs): 3 Fixture Finish: WHI Fixture Material: Metal **ELECTRICAL** Number of Lamps: 2

ELECTRICAL

Number of Lamps: 2

Lamp Type: LED

Total Output Wattage (W): 8

Max. Wattage Per Lamp (W): 4

Dimming: Electronic Low Voltage Dimming

Input Voltage (V): 120


Lamp Voltage (V): 120

Number of LEDs: 2
Color Temperature (°K): 2700
Nominal Lumen (lm): 2x300
CRI: >80 CRI

#### OPTICAL

#### **RATINGS AND CERTIFICATIONS**

Certified By: CSA Certified to UL and CSA Standards IP rating: IP20



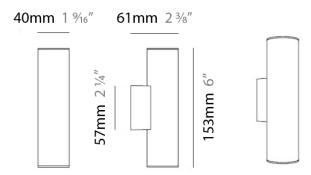






J-Box cover plate Included

37mm 37mm





#### **TUB LED SURFACE**

### D93203

#### GENERAL

Series: Tub LED Brand: Milan Division: Design Mounting Type: Surface

Mounting Location: Wall Subcategory: Spots **PHYSICAL** Diameter (mm): 40 Diameter (in):  $1\frac{9}{16}$ Length (mm): 70 Length (in): 2 3/4 Height (mm): 100 Height (in): 3 15/16 Extension (mm): 120 Extension (in): 4 3/4 **ELECTRICAL** 

Lamp Type: LED Max. Wattage Per Lamp (W): 4 Dimming: Electronic Low Voltage Dimming Driver Included: No Lamp Voltage (V): 120


LED Number of LEDs: 1 Color Temperature (°K): 2700 Nominal Lumen (lm): 300 CRI: >80 CRI

#### OPTICAL

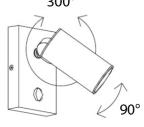
#### **RATINGS AND CERTIFICATIONS**


Certified By: Certified for North American Standards


IP rating: IP20











65mm 2 %6"







## **LEGEND**

T	Total No.				anasial LED (upon request) DCD DCDW tunable
<u></u>	floor-mounted	¥	pivotable	⊛	special LED (upon request) RGB, RGBW, tunable, gold+, meat+, art+, fashion+
7	wall and ceiling: recessed and surface mounted	S	rotating	0	warm dim / natural dimming LED
$\overline{\uparrow}$	ceiling-mounted and wall-mounted	Œ	illuminate tilted	0	rechargeable battery powered
$\rightarrow$	wall-mounted	I	color of suspension cable	<u></u>	fixture with natural vivid LED (upon request)
Y	omni-directional light distribution	<b></b>	length of suspension cable	CRI	color rendering index
$\dot{\Delta}$	direct light distribution		reflector degree selection	°K)	color temperature
X	direct/indirect light distribution	s s	super spot	(LM)	lumen (luminous flux)
Y	indirect light distribution	*	lens	₩	efficacy (lumens per watt)
	asymmetric light distribution	$\otimes$	lens pack	UGR	Unified Glare Rating (UGR) range from 5-40
	aura light distribution	0	shine ring	*	marine grade (AISI 316 stainless steel)
R	round wall or ceiling cut-out	$\odot$	integrated shine ring with diffuser	30	walk on
$\Box$	square wall or ceiling cut-out		free individual colors 01-29	<b>9</b>	drive on
4	the supplied jig specifies the cutout dimensions	Ċ	individual colors: 00 (free of charge), 01-25 (extra charge)	DSC	Dark Sky Compliance
<b>□+,</b> +	minimum distance (meters) lamp - object	<b>♦</b>	luminaire part to be colored (F1)	Ġ	Americans with Disabilities Act (less than 4" off the wall located between 27"-84" from floor)
$\hat{\pm}$	recessed depth		luminaire part to be colored (F2)		lamp protected against explosion
1	ceiling thickness in mm	•	luminaire part to be colored (F3)		blown glass using traditional methods by master glass blower
1	ceiling thickness selection		luminaire part to be colored (F4)		acoustic material
	dimmable DP (phase), DV (0-10V), DD (dali), DS (step-dim)	•	luminaire part to be colored (F5)		protection class I, protection insulation
	included or excluded LED driver/transformer/ control gear	•	color of 3-circuit adaptor		protection class II, protection insulation
প	separately switchable	$\odot$	indirect diffuser	. <b>(1)</b>	ETL Certified to UL and CSA Standards
<b>9</b>	sensor	0	direct diffuser	.(H).s	UL Certified to UL and CSA Standards
	remote control	0	ball-proof (upon request)	<b>(II)</b>	CSA Certified to UL and CSA Standards
9	available upon request	0	accessory	<b>Z</b>	Certified for North American Standards

## **IP RATING**

IP20	protected against ingress of solid bodies greater than 12.5mm (finger)
IP33	protected against ingress of solid bodies greater than 2.5mm protected against sprays of water up to 60 degrees from the vertical (rain)
IP40	protected against ingress of solid bodies greater than 1mm (wire) no protection against the ingress of moisture
IP43	protected against ingress of solid bodies greater than 1mm (wire) protected against sprays of water up to 60 degrees from the vertical (rain)
IP44	protected against ingress of solid bodies greater than 1mm (wire) protected against water splashed from all directions
IP54	protected against limited ingress of dust (wet rooms/covered outdoor areas) protected against water splashed from all directions
IP65	protected against ingress of dust protected against jets of water
IP66	protected against ingress of dust protected against powerful jets of water or heavy seas
IP67	protected against ingress of dust protected against immersion of water between 15cm - 1m for 30 minutes
IP68	protected against ingress of dust protected against immersion of water under pressure for long periods

## **IK RATING**

IK01	protected against 0.14 joules impact (equivalent to 0.25kg mass dropped from 56mm above the surface)
IK02	protected against 0.2 joules impact (equivalent to 0.25kg mass dropped from 80mm above the surface)
IK03	protected against 0.35 joules impact (equivalent to 0.25kg mass dropped from 140mm above the surface)
1K04	protected against 0.5 joules impact (equivalent to 0.25kg mass dropped from 200mm above the surface)
IK05	protected against 0.7 joules impact (equivalent to 0.25kg mass dropped from 280mm above the surface)
IK06	protected against 1 joules impact (equivalent to 0.25kg mass dropped from 400mm above the surface)
IK07	protected against 2 joules impact (equivalent to 0.5kg mass dropped from 400mm above the surface) $$
IKOB	protected against 5 joules impact (equivalent to 1.7kg mass dropped from 300mm above the surface) $$
IK09	protected against 10 joules impact (equivalent to 5.0kg mass dropped from 200mm above the surface)
IK10	protected against 20 joules impact (equivalent to $5.0 kg$ mass dropped from $400 mm$ above the surface)